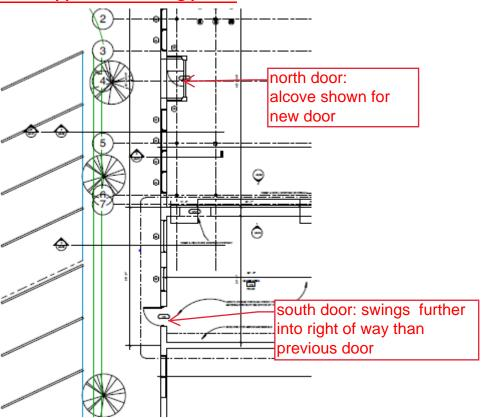
From approved building plans:




420 Main: North door:






new door constructed flush with wall with no alcove, swings 2.4' into ROW

420 Main Avenue (South door):





new door swings 2.9' into ROW